

REBEL C80G ATX PC Case

Manual

Specifications

General:

General:	
Form Factor:	ATX
Expansion Slots:	7
Interior Painting:	\checkmark
Graphics Card Holder:	\checkmark
Cable Management System:	\checkmark
Side Panel:	Tempered Glass
Color Versions:	Black
Dimensions (L x W x H):	48.9 x 23.0 x 49.5 cm
RGB Compatibility:	
■ Туре:	Addressable
Ports:	8
Manual Control:	22 Modes
Mainboard Compatibility:	MSI Mystic Light Sync, ASUS Aura Sync, Gigabyte RGB Fusion Ready, ASRock Polychrome Sync
RGB Pinout:	5V-D-coded-G
Max. Drive Bays:	
■ 3.5"	3
2.5"	3
I/O:	
Type-C (USB 3.2 Gen 2):	1
USB 3.0 (Top):	2
Audio (Top):	✓ (TRRS)
Fan Configuration:	
Front Panel:	3x 120 mm Addressable RGB LED PWM Fan (Pre-installed) or 3x 140 mm Fan (Optional)
Rear Panel:	1x 120 mm Addressable RGB LED PWM Fan (Pre-installed)
Top Panel:	3x 120 mm or 2x 140 mm Fan or Radiator (Optional)
Side Panel:	4x 120 mm Fan* or Radiator (Optional)
Compatibility:	
Mainboard:	Mini-ITX, Micro-ATX, ATX (BTF)
Max. Length Graphics Card:	40.0 cm
Max. Height CPU Cooler:	16.5 cm
Max. Length PSU:	27.0 cm

Package Contents:

Rebel C80G RGB, .	Accessory Set
-------------------	---------------

*1x 120 mm fan has same installation space for 1x HDD

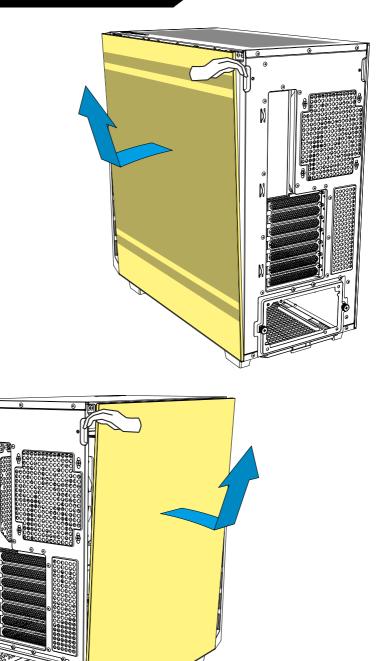
Side Panel Assembly

0

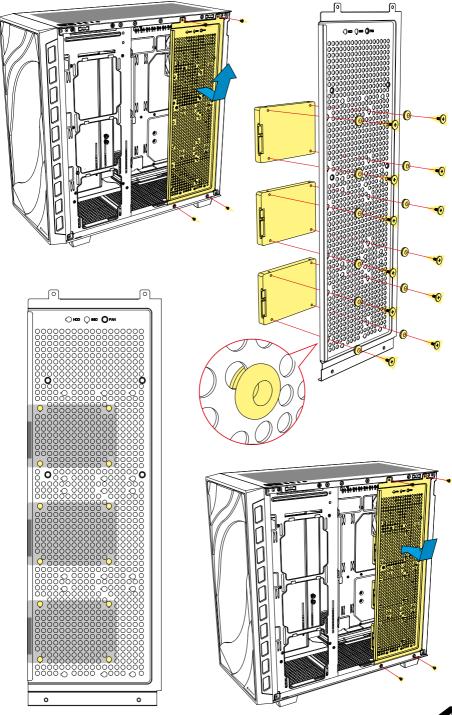
ĸ

((

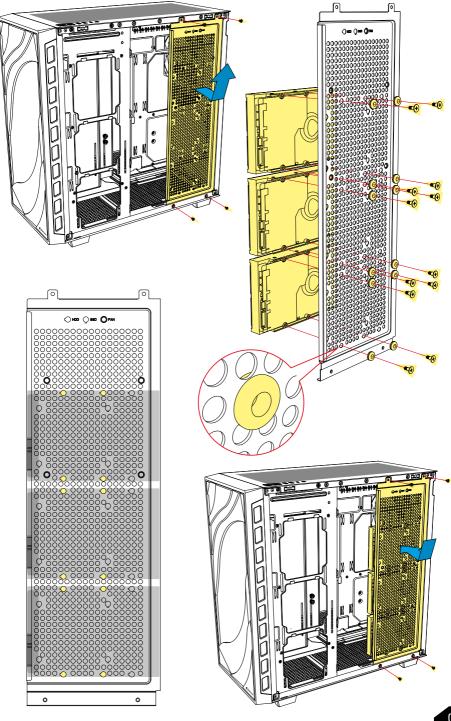
U



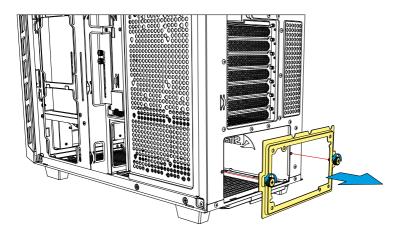
Install 2.5" HDDs/SSDs

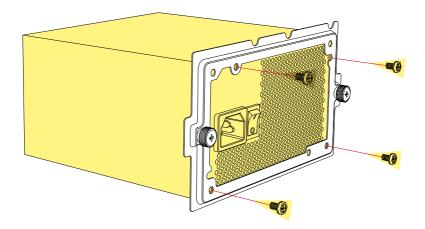


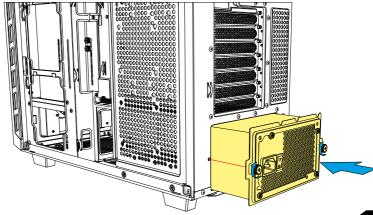
Install 3.5" HDDs



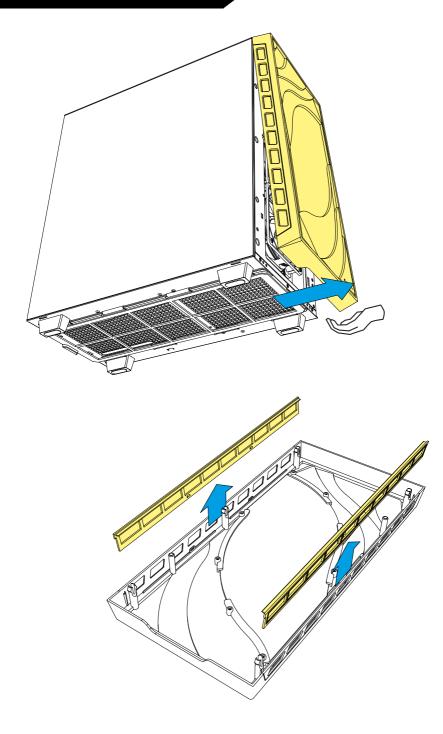
Install PSU



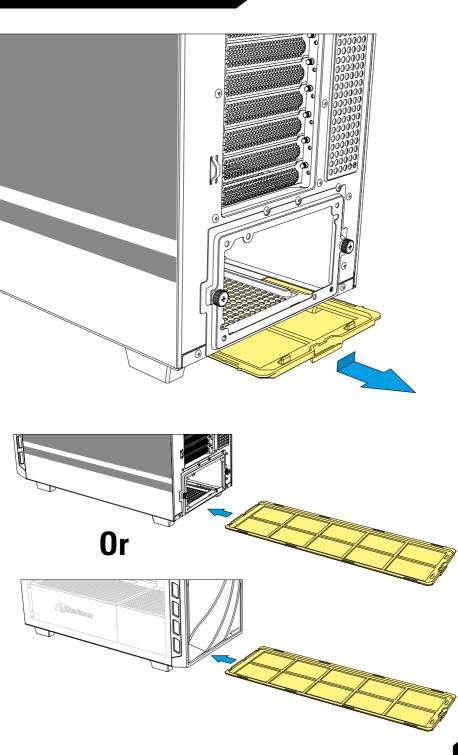




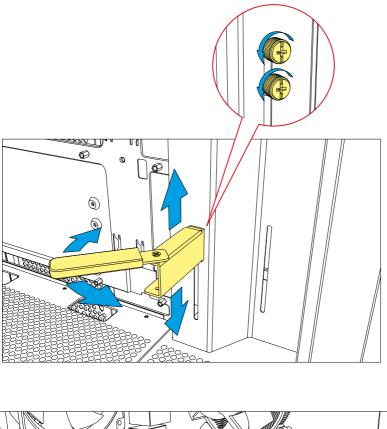
Detach Dust Filters

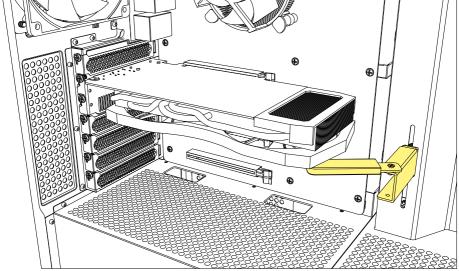


Detach Dust Filters

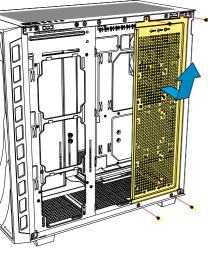


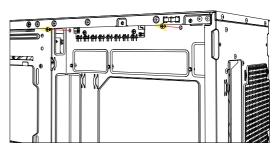
Adjust Graphics Card Holder

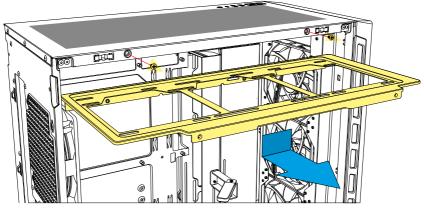




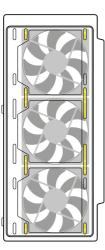
Install Fans

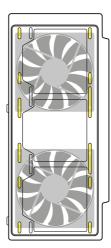






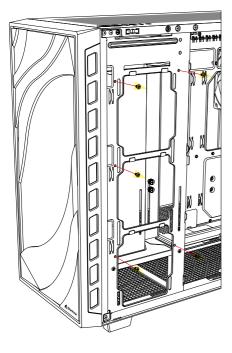
120 mm Fans

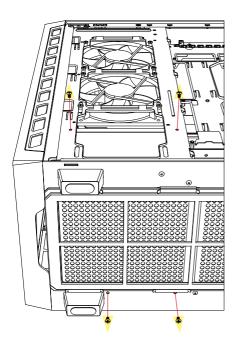


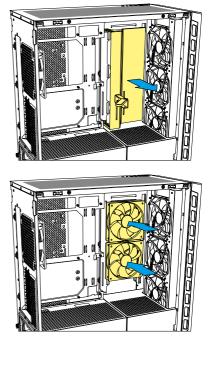


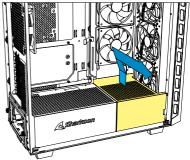
140 mm Fans

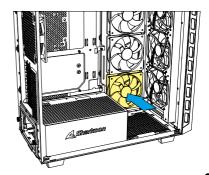
Install Fans



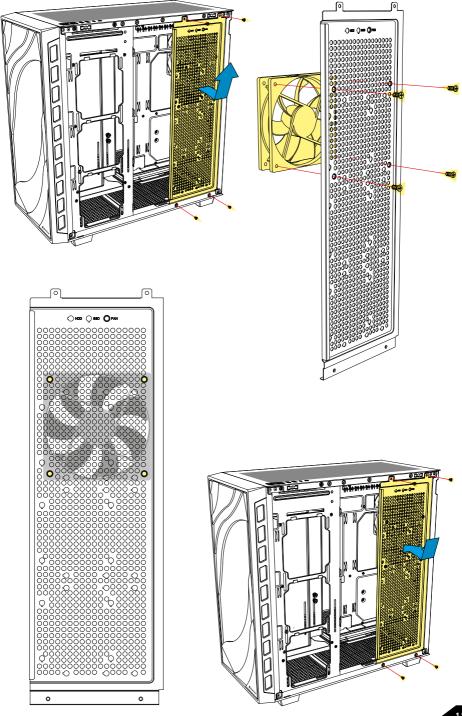




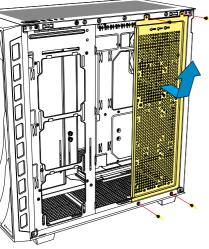


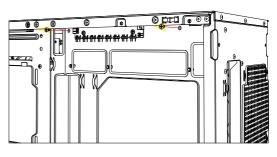


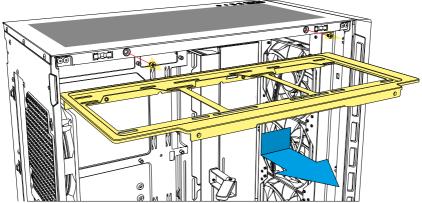
Install Fans

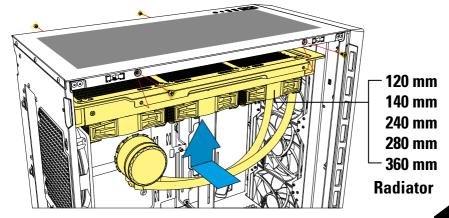


Install Radiator under Top Panel

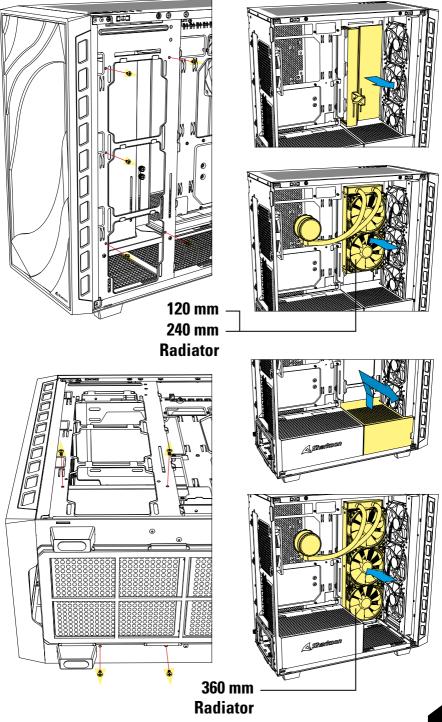




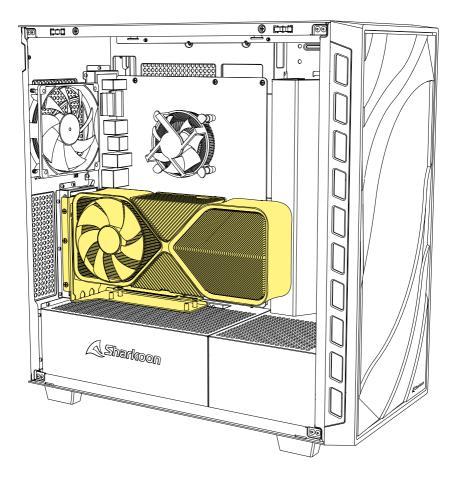




Install Radiator on Side Panel



Optional Vertical Graphics Card Kit

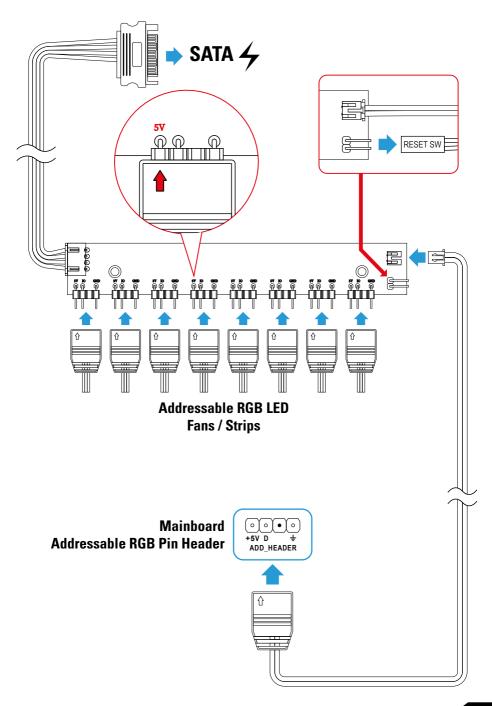


Please check with your local dealer to purchase this kit, if needed.

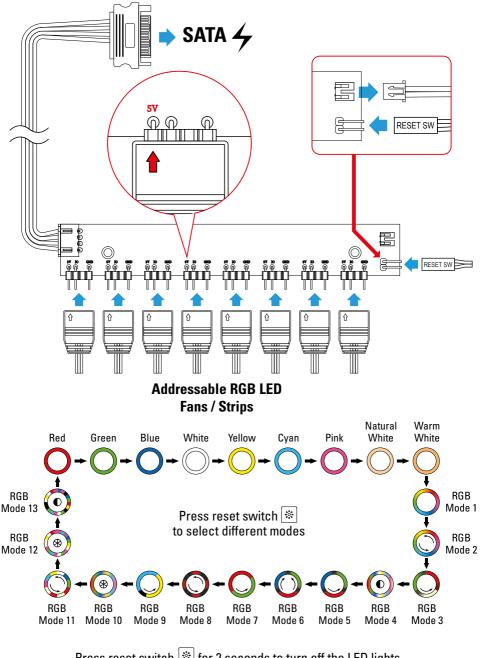




Control Addressable RGB through Mainboard



Manually Control Addressable RGB



Legal Disclaimer

For potential loss of data, especially due to inappropriate handling, Sharkoon assumes no liability.

All named products and descriptions are trademarks and/or registered trademarks of the respective manufacturers and are accepted as protected. As a continuing policy of product improvement at Sharkoon, the design and specifications are subject to change without prior notice. National product specifications may vary.

All rights reserved especially (also in extracts) for translation, reprinting, reproduction by copying or other technical means. Infringements will lead to compensation. All rights reserved especially in case of assignation of patent or utility patent. Means of delivery and technical modifications reserved.

Disposal of your old products


Your product is designed and manufactured with high quality materials and components, which can be recycled and reused.



When this crossed-out wheeled bin symbol is attached to a product, it means the product is covered by the European Directive 2012/19/EU.

Please be informed about the local separate collection system for electrical and electronic products. Please act according to your local rules and do not dispose of your old products with your normal household waste. The correct disposal of your old product will help prevent potential negative consequences to the environment and human health.

Follow us on social media!



Sharkoon Technologies GmbH Grüninger Weg 48

35415 Pohlheim Germany

© Sharkoon Technologies 2024

CE